










### Statement made.

First impressions count. But you know that. It's what sets your business apart. Show you've arrived in Black Edition. 17" 'Cyclade' black alloy wheels and piano black front grille project a distinctive style. Climb into the cab and the controls you need fall easily to hand. Journeys are made effortless thanks to automatic climate control and the rear parking camera. Connect - with Mobile Office & the touchscreen with Apple CarPlay™ and Android Auto™ - don't miss a beat.









# A 'Mobile Office' on wheels

The New Renault TRAFIC has been specifically designed to meet your professional needs and provide you the ability to have a truly 'Mobile Office', packed with clever solutions. From tablet and smartphone cradles, to hidden laptop storage, to our integrated MediaNav system, we aim to keep you connected even when on the go. The cabin area is spacious and comfortable, creating optimal driving conditions with ergonomic seats with lumbar adjustment, adjustable steering wheel and climate control all available. It is not lacking in useful storage: 90l, including a large 54l compartment hidden under the passenger bench seat, allow you to have everything within easy reach.








# Adapted to your team and your load

Whether it's people or goods, New Renault TRAFIC takes care of everything! With a class-leading loading length of 4.15 m (using the load-through bulkhead under the passenger bench seat) and an effective load volume of up to 8.6 m³, it can transport all materials, tools and large or cumbersome objects! The large sliding side doors and the rear doors which open up to 255° facilitate access to the loading area. Do you need to take your team with you? The Crew Van version can comfortably seat up to six people. Combine business with pleasure with New Renault TRAFIC.







# Keeping you connected

Stay connected thanks to New Renault TRAFIC's multimedia systems and Renault Easy Connect services. MediaNav Evolution (standard on Sport) and R-LINK Evolution (optional) have smartphone integration so you can use your favourite applications on the large touchscreen on the dashboard. You also have the R&Go application linking your smartphone or tablet to your vehicle allowing you to control your entire multimedia universe.

- 1. With MediaNav Evolution, all the multimedia essentials are at your fingertips. The new offering has Apple CarPlay™ and Android Auto™ smartphone integration, providing easy access to your applications. On-board touchscreen tablet which gives you access to features such as: navigation with traffic info, hands-free voice calls, digital radio, music streaming, etc.
- **2. R&Go, integrate your smartphone or your tablet** Listen to your music, manage your contacts, navigate accurately, view fuel consumption data... with the R&Go application, it couldn't be easier, all you need to do is place your smartphone or tablet on the holder and follow the instructions.
- **3. Even more customisation with R-LINK Evolution.** Vehicle information, TomTom® navigation, telephony, multimedia and applications can be downloaded via the R-LINK Store, to enhance your driving comfort. Also find all your applications thanks to the smartphone integration (Android Auto™ only).

Android  $\mathsf{Auto}^{\intercal \mathsf{M}}$  is a trademark of Google Inc.

Apple CarPlay™ is a trademark of Apple Inc.

For compatible devices, please refer to https://www.renault.co.uk/services/multimedia/bluetooth-compatibility.html

Connecting a mobile phone to use Bluetooth® should only be done when the vehicle is parked safely. Use of the system should always be in accordance with the rules of The Highway Code. Drivers should only use the system when it is safe to do so. Drivers should be aware of the potential for hands-free technology to distract attention from the road, which could impact on having full control of the vehicle








# Drive with peace of mind

To simplify your business trips and make them safer and stress-free, New Renault TRAFIC is equipped with practical driving aids to help keep you safe. To make parking easier, use the front and rear parking sensor system. The rear parking camera is built into the rear-view mirror or the navigation screen (when taken with navigation). The wide view mirror integrated into the passenger sun visor allows you to view the rear blind spot area for increased safety. Cornering lights combined with fog lights increase visibility on winding roads. New Renault TRAFIC takes care of your comfort and safety.









# Drive anywhere in any weather

Do you drive all the time on different types of terrain and sometimes on bad roads? To meet occasional demands for enhanced traction and help you deal with poor driving conditions, Renault has developed new technology: Grip Xtend. This technology improves the adaptability of your utility vehicle on difficult roads, such as unpaved or muddy tracks. The onboard computer recovers data from the wheels to optimise the vehicle's performance. When grip is lost, it adapts engine power to each wheel to improve the grip and manoeuvrability of the vehicle.





# Colours

Glacier White (S)



Mercury<sup>(M)</sup>



Magma Red (S)



Copper Brown (M)



Urban Grey (S)



Stone (M)



#### Jet Black (M)



#### Panorama Blue (M)



Oyster Grey<sup>(M)</sup>



Slate Grey (M) (1)



	Glacier White (369)	Magma Red (NNS)	Urban Grey (KPW)	Mercury (D69)	Copper Brown (CNH)	Stone (HNK)	Jet Black (D68)	Panorama Blue (J43)	Oyster Grey (KNG)	Slate Grey <sup>(1)</sup> (KNA)
Business	•	•	•	0	0	0	0	0	0	-
Business +	•	•	•	0	0	0	0	0	0	-
Sport	•	•	•	•	•	•	•	•	•	-
Black Edition	•	-	•	•	-	-	•	-	-	-

• = Standard (therefore no cost)  $\circ$  = Optional - = Not available

(S) Solid paint (M) Metallic paint (1) Available only on SpaceClass

Every effort has been made to ensure that the information, descriptions, and images were correct at the time of publication however images may not always reflect the exact version selected. It should be noted that limitations on screen do not permit the subtle paintwork shades on this page to be shown with absolute accuracy.

#### **BUSINESS**





16" 'Delos' wheels



Kompo



#### Technology

- DAB radio with Bluetooth, USB socket and AUX input with 2x15W speakers
- •12v power socket (front)
- 6 speed gearbox with gear shift indicator
- Trip computer

#### Interior

- · Closed glove box
- Driver's seat with armrest height adjustable, lumbar adjustment
- Steering wheel reach and rake adjustment
- Electric front windows driver's side one-touch descending
- Passenger bench seat
- 'Kompo' upholstery

#### Exterior

- · Left side loading door unglazed
- · 80-litre fuel tank
- 20-litre AdBlue tank
- Door mirrors heated with electric adjustment and external temperature sensor
- •16" steel wheels with large wheel stylers
- Rear doors unglazed, 180°
- Roof bar fixings
- Spare wheel with anti-theft spare wheel holder

#### Safety and security

- ESC (Electronic Stability Control) with HSA (Hill Start Assist) and Grip Xtend
- Anchorage points: 16 for short wheelbase (SWB) and 18 for long wheelbase (LWB) Weight allowed per anchorage point: approximately 500kg
- Full-steel bulkhead
- Alarm
- ABS with EBD (Electronic Brake force Distribution)
- · Electronic immobiliser
- · Key 3 button with selective opening
- Deadlocking
- · Airbag driver
- Seatbelts 3 point height-adjustable seatbelts with pretensioners and load limiters
- 4 disc brakes

#### Crew Van adds

- · 2nd row of 3 passenger bench seat
- · Glazed bulkhead
- Left and right side loading doors glazed
- Plastic side panels up to windows

### **BUSINESS+** (in addition to BUSINESS)





16" 'Delos' wheels



Kompo



#### Interior

- Manual air conditioning and pollen filter
- Passenger bench seat with underseat storage
- Mobile Office (fold down middle passenger seat, with detachable A4 clipboard and laptop storage)
- Smartphone cradle

#### Exterior

 Body coloured door rail and rear tail light column

#### Safety and security


- Full steel bulkhead with load-through facility
- Wide view mirror (blind spot mirror in passenger sunvisor)
- Rear parking sensors

#### **SPORT** (in addition to BUSINESS+)





17" 'Cyclade' alloy wheels



Java



#### Technology

- Renault MediaNav 7" touch screen multimedia & navigation system with 2x20W speakers
- Radio with DAB, Bluetooth and USB socket and AUX input
- Automatic headlights and wipers

#### Interior

- Leather steering wheel
- Premium dashboard with closable upper dashboard storage
- 'Java' upholstery
- · 2 spot reading lights (driver/passenger)

#### Exterior

- Metallic paint
- Body coloured front bumper and door mirrors with brilliant black, high gloss logo surround and chrome grille
- 17" 'Cyclade' alloy wheels

#### Safety and security

- Front fog lights
- Cruise control and speed limiter

#### Crew Van adds

- 2nd row of 3 passenger seats:
- Individual seats with adjustable headrests, ISOFIX (left & right seat), 2 armrests and underseat storage
- Left and right side loading doors glazed with opening windows

#### **BLACK EDITION** (in addition to SPORT)





17" 'Cyclade' black alloy wheels



Java



#### Technology

· Rear parking camera

#### Interior


· Climate control

#### Exterior

- •17" 'Cyclade' black alloy wheels
- · Body-coloured side mouldings
- Piano black front grille
- · Piano black styling blade in lower grille
- · 'Black Edition' aluminium rear badge
- 'Black Edition' decals

# Upholstery and wheel trims





Kompo

### Wheels



16" 'Delos' wheels



17" 'Cyclade' alloy wheels



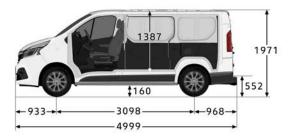
17" 'Cyclade' black alloy wheels

### **Wheels and Tyres**

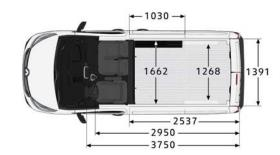
TYPE OF TYRES		Summer tyres					
Tyre/wheel size	205/6	5 R16.	215/65 R16	215/60 R17	215/65 R16		
Make	Goodyear EfficientGrip Cargo	Bridgestone Duravis R660 Eco	Goodyear EfficientGrip Cargo	Goodyear EfficientGrip Cargo	Continental Vanco Four Seasons		
Fuel efficiency class	В	В	В	В	С		
Wet grip class	А	А	Α	Α	А		
Exterior noise (dB)	69	72	70	69	73		

## Dimensions

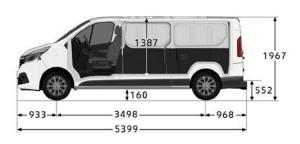
#### L1H1 van



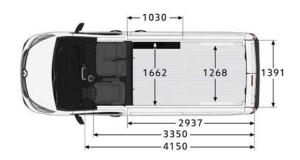




#### L2H1 van







H1 Van DIMENSIONS (mm)
------------------------

	L1H1	L2H1
Usable volume (m³)	5.2	6
Outside dimensions		
Overall length	4,999	5,399
Overall width without/with door mirrors	1,956/2,283	1,956/2,283
Unladen height	1,971	1,967
Wheelbase	3,098	3,498
Front overhang	933	933
Rear overhang	968	968
Loading area		
Width x length of the bench hatch	510 x 222	510 x 222
oading length on floor	2,537	2,937
Jsable length on floor (including load-through facility)	2,950	3,350
Usable length on floor (including load-through facility into footwell)	3,750	4,150
Jsable length 400 mm from the floor	2,537	2,937
Usable length 1 m from the floor	2,250	2,650
Maximum interior width	1,662	1,662
Width between wheel arches	1,268	1,268
Usable height	1,387	1,387
Sliding side door(s)		
Sliding side door entry width 600 mm from floor	907	907
Sliding side door entry width 100 mm from floor	1,030	1,030
Sliding side door entry height	1,284	1,284

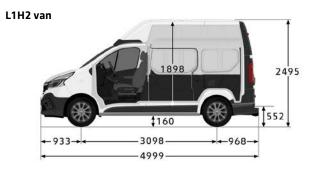
DIMENSIONS H1 Van (mm) (cont.)

	LIHI	L2H1
Rear door		
Entry width 70 mm from floor	1,391	1,391
Entry height	1,320	1,320
Loading sill	552	552
Ground clearance	160	160

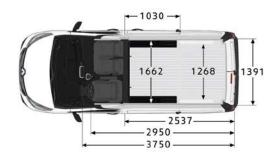
#### VAN WEIGHTS AND LOADS (kg)

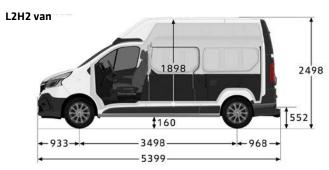
	L1	H1	L2H1
Version	SL28	SL30	LL30
Gross vehicle weight*	2,835 - 2,860	2,955 - 2,985	3,050 - 3,070
Kerb weight*	1,757 - 1,824	1,757 - 1,810	1,810 - 1,877
Max. payload*	1,036 - 1,078	1,170 - 1,198	1,193 - 1,240
Max. load on front axle*	1,387 - 1,625	1,387 - 1,625	1,387 - 1,625
Max. load on rear axle*	1,448 - 1,650	1,448 - 1,650	1,448 - 1,650
Max. trailer weight (braked/unbraked)	2,000/750	2,000/750	2,000/750

\* Depending on engine and trim level

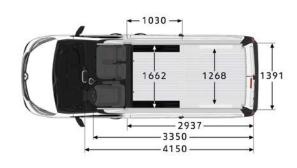












#### H2 Van DIMENSIONS (mm)

	L1H2	L2H2
Usable volume (m³)	7.2	8.6
Outside dimensions		
Overall length	4,999	5,399
Overall width without/with door mirrors	1,956/2,283	1,956/2,283
Unladen height	2,495	2,498
Wheelbase	3,098	3,498
Front overhang	933	933
Rear overhang	968	968
Loading area		
Width x length of the bench hatch	510 x 222	510 x 222
Loading length on floor	2,537	2,937
Usable length on floor (including load-through facility)	2,950	3,350
Usable length on floor (including load-through facility into footwell)	3,750	4,150
Usable length 400 mm from the floor	2,537	2,937
Usable length 1 m from the floor	2,250	2,650
Maximum interior width	1,662	1,662
Width between wheel arches	1,268	1,268
Usable height	1,898	1,898
Sliding side door(s)		
Sliding side door entry width 600 mm from floor	907	907
Sliding side door entry width 100 mm from floor	1,030	1,030
Sliding side door entry height	1,284	1,284

DIMENSIONS H2 Van (mm) (cont.)

	L1H2	L2H2
Rear door		
Entry width 70 mm from floor	1,391	1,391
Entry height	1,820	1,820
Loading sill	552	552
Ground clearance	160	160

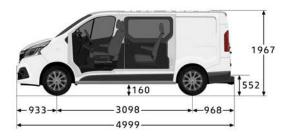
#### H2 VAN WEIGHTS AND LOADS (kg)

	L1H2	L2H2
Version	SH30	LH30
Gross vehicle weight*	2,995	3,070
Kerb weight*	1,881 - 1,903	1,925 - 1,947
Max. payload*	1,092 - 1,114	1,123 - 1,145
Max. load on front axle	1,437	1,516
Max. load on rear axle	1,558	1,554
Max. trailer weight (braked/unbraked)	2,000/750	2,000/750

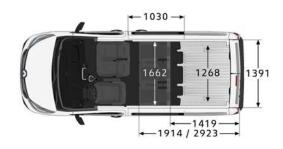
\*Depending on engine and trim level

## Dimensions

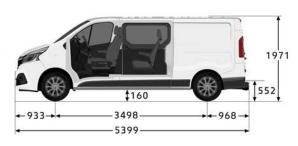
#### Crew Van L1H1



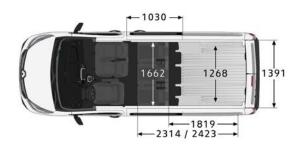




#### Crew Van L2H1







DΙ	MFN	เรเกเ	vs.	Crow	Van	(mm)
vi	יים וייו	เวเบเ	v.s	LIEW	Vall	

	L1H1	L2H1
Usable volume (m³)	3.2	4.0
Outside dimensions		
Overall length	4,999	5,399
Overall width without/with door mirrors	1,956/2,283	1,956/2,283
Unladen height	1,971	1,967
Wheelbase	3,098	3,498
Front overhang	933	933
Rear overhang	968	968
Loading area		
Height x width of opening under bench seat	,	,
Usable length 30 mm from floor (up to 222 mm) in E0	2,018	2,418
Usable length 30 mm from floor (up to 222 mm) in E1-E2	1,914 to 2,023	2,314 to 2,423
Usable length 400 mm from the floor	1,419	1,819
Usable length 1.1 m from the floor	1,340	1,740
Maximum interior width	1,662	1,662
Width between wheel arches	1,268	1,268
Usable height	1,387	1,387
Sliding side door(s)		
Sliding side door entry width 600 mm from floor	907	907
Sliding side door entry width 100 mm from floor	1,030	1,030
Sliding side door entry height	1,284	1,284

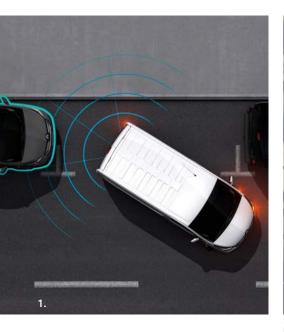
DIMENSIONS Crew Van (mm) (continued)

	L1H1	L2H1
Rear door		
Entry width 70 mm from floor	1,391	1,391
Entry height	1,320	1,320
Loading sill	552	552
Ground clearance	160	160

#### Crew Van WEIGHTS AND LOADS (kg)

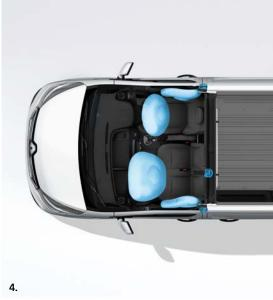
	L1H1	L2H1
Version	SL30	LL30
Gross Vehicle Weight (GVW)*	3,025 - 3,060	3,070
Unladen kerb weight*	1,901 - 1,968	1,938 - 2,005
Max. payload*	1,087 - 1,128	1,065 - 1,132
Max. load on front axle*	1,432 - 1,625	1,422 - 1,625
Max. load on rear axle*	1,548 - 1,650	1,546 - 1,650
Max. trailer weight (braked/unbraked)*	1,710 - 2,000/750	1,670 - 2,000/750
*Depending on engine and trim level		

## Options









- **1. Rear parking sensor:** To facilitate parking manoeuvres, the parking aid alerts you to any obstacles behind the vehicle with an audible signal. You can then reduce the risk of accidents and damage to your vehicle.
- 2. Climate control: The automatic climate control system offers comfort in the passenger compartment and good visibility (except in the event of extreme conditions), while optimising consumption. The system controls the ventilation speed, air distribution, air recirculation, and starting and stopping the air conditioning and air temperature.
- **3. Hands-free key card:** You can lock, unlock and start the vehicle without even using the card, simply by touching the door button or the start button.
- **4. Airbag system:** Driver and passenger pre-prepared restraint airbags, headrests and three-point seat belts, including force limiters and pretensioners. Deactivation of the passenger airbag allowing child seat back-to-road installation (according to regulations). Side curtain airbags for the front seats, combined with chest airbags where individual passenger seat is present.
- **5. Load-through bulkhead:** Two hatches, located in the partition and under the passenger bench seat, can increase the loading length by 1.21 m.





- 1. Black Edition body kit: The "Black Edition" body kit features a body-coloured lower-front bumper, side skirts and roof spoiler. The body kit enhances the look of the "Black Edition", giving a sporty, more dynamic appearance.
- 2. Roof bars: Very practical for transporting professional equipment and all other bulky loads. These roof bars meet all safety and quality standards and are available in either a set of 2 bar (maximum load: 89.5kg) or 4 bars (maximum load: 181.5kg).
- **3. Loading pack:** Essential for easy access to the roof. Pack includes the steel ladder, mounted inside the door for a better hold, and the aluminium roof rack, supplied with rear roller for easy loading.
- **4. Rubber floor mats:** These waterproof and easy-to-maintain mats ensure total protection for the floor of your New TRAFIC. They are quick to attach using 2 safety clips and come in packs of 2 or 4.
- **5. Kenwood Dashcam:** The Kenwood DVR-A501W Dash Cam is a great addition for added security and reassurance on the road. The on-board camera automatically starts recording as soon as the vehicle ignition is switched on. The Dash Cam is designed to give drivers peace of mind, as video footage is widely accepted and used for insurance claims. The pack includes a GPS integrated dashboard camera, touch panel control and parking mode recording.

For more information, consult the New TRAFIC accessories brochure.





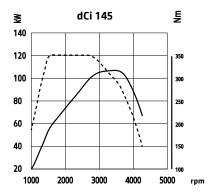


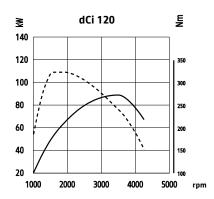


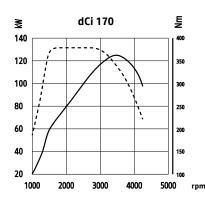


5.

# Technical specification







- - Torque

### More efficient driving

Now equipped with the new 2.0l dCi diesel engine with variable geometry turbocharger compliant with Euro 6d-temp standards. Available from 120 hp to 170 hp, this 5th generation engine delivers more power (+ 25 hp) and more torque (+ 40 Nm), whilst achieving better fuel economy and driving pleasure.

New TRAFIC Van is available with two superior engines (145 hp and 170 hp) that can accommodate the new dual-clutch automatic gearbox.



# Technical specification

	dCi 120 Stop & Start	dCi 145 ENERGY	dCi 145 ENERGY	dCi 170 ENERGY	dCi 170 ENERGY	
Emission control standard			Euro 6d-temp			
Certification cycle			WLTP			
TRANSMISSION						
Gearbox type	Manual gearbox	Manual gearbox	Automatic gearbox Dual-clutch	Manual gearbox	Automatic gearbo Dual-clutch	
Number of gears	6	6	6	6	6	
Stop & Start + Energy Smart Management	•	•	•	•	•	
Maintenance interval			Up to 25,000 miles/2 years			
ENGINE						
Capacity (cc)	1,997	1,997	1,997	1,997	1,997	
Type of injection		Common	rail + Variable geometry turb	ocharger		
Fuel and tank volume (L)			Diesel - 80			
Number of cylinders			4			
Number of valves			16			
Peak power kW EEC (hp) at rpm	88 (120) at 3,500	107 (145) at 3,500	107 (145) at 3,500	125 (170) at 3,500	125 (170) at 3,500	
Max. torque Nm EEC at rpm	320 at 1,500	350 at 1,500	350 at 1,500	380 at 1,500	380 at 1,500	
Volume of AdBlue tank (L)			20			
PERFORMANCE						
Top speed (mph)	103	109	109	109	111	
0-62 mph (s)	13.9	11.9 (H1) 12.6 (H2)	11.00	10.7 (H1) 11.4 (H2)	9.9	
		12.0 (112)		11.4 (112)		
FUEL CONSUMPTION AND CO <sub>2</sub> EMISSIONS Combined consumption (mpg)*	52.3 - 49.6	52.3 - 49.6	48.7 - 48.1	51.4 - 49.6	48.7 - 47.1	
CO <sub>2</sub> emissions (g/km)*	144 - 150	143 - 150	153 - 159	146 - 149	153 - 159	
	144 - 150	143 - 130	133 - 139	140 - 147	133 - 137	
STEERING				42.47		
Turning circle between kerbs (m)			eelbase: 11.84 Long Wheelba			
Ø turning circle between walls (m)		Short wh	eelbase: 12.40 Long Wheelba	ase: 13./3		
BRAKING			-			
ABS with EBA and EBV/adaptive ESC with ASR	Standard					
Front: ventilated discs - Rear: solid discs Ø/width (mm)			296/28 - 280/12			
TYRES						
Tyre/wheel size			Standard: 205/65 R16			
Tyre/wheel size		·	Option: 215/60 R17		·	

<sup>\*</sup>Depending on engine and trim level

# New TRAFIC van

#### **TRAFIC VAN - PANEL VAN**

ERSIONS	CO <sub>2</sub> (g/km) <sup>†</sup>	Combined fuel consumption (mpg) <sup>†</sup>	Load volume (m³)	Max. payload (kg)	
BUSINESS					
_1H1					
SL28 ENERGY dCi 120 Business Panel Van MY19	144	51.4	5.2	1078	
SL28 ENERGY dCi 145 Business Panel Van MY19	143	52.3	5.2	1072	
SL30 ENERGY dCi 120 Business Panel Van MY19	144	52.3	5.2	1198	
SL30 ENERGY dCi 145 Business Panel Van MY19	143	52.3	5.2	1192	
_1H2					
SH30 ENERGY dCi 145 Business Panel Van MY19	162	45.6	7.2	1114	
.2H1					
L30 ENERGY dCi 120 Business Panel Van MY19	147	51.4	6.0	1240	
L30 ENERGY dCi 145 Business Panel Van MY19	147	51.4	6.0	1234	
2H2					
.H30 ENERGY dCi 145 Business Panel Van MY19	165	44.8	8.6	1145	
BUSINESS +					
1H1					
L28 ENERGY dCi 120 Business+ Panel Van MY19	144	52.3	5.2	1056	
SL28 ENERGY dCi 145 Business+ Panel Van MY19	143	52.3	5.2	1050	
L28 ENERGY dCi 145 Auto EDC Business+ Panel Van MY19	153	48.7	5.2	1050	
L30 ENERGY dCi 120 Business+ Panel Van MY19	144	52.3	5.2	1176	
L30 ENERGY dCi 145 Business+ Panel Van MY19	143	52.3	5.2	1170	
L30 ENERGY dCi 145 Auto EDC Business+ Panel Van MY19	153	48.7	5.2	1175	
1H2					
SH30 ENERGY dCi 145 Business+ Panel Van MY19	162	45.6	7.2	1092	
.2H1					
L30 ENERGY dCi 120 Business+ Panel Van MY19	146	51.4	6.0	1218	
L30 ENERGY dCi 145 Business+ Panel Van MY19	147	51.4	6.0	1212	
L30 ENERGY dCi 145 Auto EDC Business+ Panel Van MY19	156	47.9	6.0	1255	
.2H2					
.H30 ENERGY dCi 145 Business+ Panel Van MY19	165	44.8	8.6	1123	
SPORT					
.1H1					
L28 ENERGY dCi 120 Sport Panel Van MY19	144	52.3	5.2	1042	
L28 ENERGY dCi 145 Sport Panel Van MY19	143	52.3	5.2	1036	
L28 ENERGY dCi 145 Auto EDC Sport Panel Van MY19	153	48.7	5.2	1036	
L28 ENERGY dCi 170 Sport Panel Van MY19	146	51.4	5.2	1036	
SL28 ENERGY dCi 170 Auto EDC Sport Panel Van MY19	153	48.7	5.2	1036	
2H1		10.1	<del></del>		
L30 ENERGY dCi 120 Sport Panel Van MY19	147	51.4	6.0	1204	
L30 ENERGY dCi 145 Sport Panel Van MY19	147	51.4	6.0	1198	
L30 ENERGY dCi 145 Auto EDC Sport Panel Van MY19	156	47.9	6.0	1193	
L30 ENERGY dCi 170 Sport Panel Van MY19	149	49.6	6.0	1198	
L30 ENERGY dCi 170 Auto EDC Sport Panel Van MY19	156	47.9	6.0	1193	
BLACK EDITION					
THI					
L28 ENERGY dCi 145 Black Edition Panel Van MY20	143	52.3	5.2	1036	
L28 ENERGY dCi 145 Black Edition Panel Van MY20  L28 ENERGY dCi 170 Black Edition Panel Van MY20	143	52.3	5.2	1036	
	153	48.7	5.2		
L28 ENERGY dCi 170 Auto EDC Black Edition Panel Van MY20  2H1	153	40.1	5.2	1036	
L30 ENERGY dCi 145 Black Edition Panel Van MY20	147	51.4	6.0	1198	
L30 ENERGY dCi 145 Black Edition Panel Van MY20	147	49.6	6.0	1198	
LOU ENERGY UCL 170 DIACK EULIUH PAHEL VAN MYZU	149	47.0	0.0	1198	

#### **TRAFIC CREW VAN - 6 SEATS**

VERSIONS	CO <sub>2</sub> (g/km) <sup>†</sup>	Combined fuel consumption (mpg) <sup>†</sup>	Load volume (m³)	Max. payload (kg)	
BUSINESS					
L1H1					
SL30 ENERGY dCi 120 Business Crew Van MY19	148	50.4	3.2	1124	
SL30 ENERGY dCi 145 Auto EDC Business Crew Van MY19	159	47.1	3.2	1128	
L2H1					
LL30 ENERGY dCi 120 Business Crew Van MY19	150	49.6	4.0	1132	
LL30 ENERGY dCi 145 Auto EDC Business Crew Van MY19	159	47.1	4.0	1101	
BUSINESS +					
L1H1					
SL30 ENERGY dCi 120 Business+ Crew Van MY19	148	50.4	3.2	1102	
SL30 ENERGY dCi 145 Auto EDC Business+ Crew Van MY19	159	47.1	3.2	1106	
L2H1					
LL30 ENERGY dCi 120 Business+ Crew Van MY19	150	49.6	4.0	1110	
LL30 ENERGY dCi 145 Auto EDC Business+ Crew Van MY19	159	47.1	4.0	1079	
SPORT					
L1H1					
SL30 ENERGY dCi 145 Sport Crew Van MY19	147	50.4	3.2	1087	
SL30 ENERGY dCi 170 Auto EDC Sport Crew Van MY19	159	47.1	3.2	1092	
L2H1					
LL30 ENERGY dCi 145 Sport Crew Van MY19	150	49.6	4.0	1090	
LL30 ENERGY dCi 170 Auto EDC Sport Crew Van MY19	159	47.1	4.0	1065	
BLACK EDITION					
L1H1					
SL30 ENERGY dCi 145 Black Edition Crew Van MY20	147	50.4	3.2	1087	
SL30 ENERGY dCi 170 Auto EDC Black Edition Crew Van MY20	159	47.1	3.2	1092	
L2H1					
LL30 ENERGY dCi 145 Black Edition Crew Van MY20	150	49.6	4.0	1090	
LL30 ENERGY dCi 170 Auto EDC Black Edition Crew Van MY20	159	47.1	4.0	1065	

<sup>†</sup> Official fuel consumption figures are produced for comparability purposes; only compare figures with vehicles tested to the same technical procedures. Actual real-world driving results may vary depending on factors such as weather conditions, driving styles, vehicle load or any accessories fitted after registration. WLTP is a new test used for fuel consumption and CQ. figures, however the CQ, and fuel consumption figures are based on the outgoing NEDC test cycle which have been back-translated from WLTP to NEDC. APayload equals the Maximum Operating Mass (Gross Vehicle Mass or GVW) less the Kerb Mass. Kerb Mass is the weight of the complete vehicle including coolant, oil, a 90% full fuel tank, a 100% full fuel tank, spare wheel and jack, but excluding driver and crew. All Kerb Masses, and therefore Payloads quoted are subject to a 5% manufacturing tolerance and are based on the base level model. Any additional equipment added (options or accessories), or the selection of a higher trim level, could result in a higher Kerb Mass and a reduced Payload, and may increase CQ, and decrease MPC figures.

# New TRAFIC van options

	BUSINESS Panel			BUSINESS+ Panel Crew			Sport Panel Crew		Black Panel	Edition Crew
	Low Roof			Low Roof			Low Roof	Low Roof	Low Roof	Low Roof
BASICS	1									
Airbag - front pass enger with deactivation	0	0	0	0	0	0	0	0	0	0
Airbag - front lateral, curtain and front passenger with deactivation (5)	0	0	0	0	0	0	0	0	0	- 0
Coat hooks x2 - (load area, on bulkhead)	0	0	-	0	0	-	0	-	0	-
Conversion interface box	0	0	0	0	0	0	0	0	0	0
Rear tail light column and door rail - body coloured (d)	0	-	0	-	-	-	-	-	-	-
Smoker pack	0	0	0	0	0	0	0	0	0	0
Without spare wheel	0	0	0	0	0	0	0	0	0	0
SAFETY										
Automatic headlights and wipers (6)	0	0	0	0	0	0	•	•	•	•
Front fog lights	0	0	0	0	0	0	•	•	•	•
LED loadspace lighting	0	0	-	0	0	-	0		0	-
Easy clean polypropylene floor lining	0	0	-	0	0	-	0		0	-
Interior side panels - load area (8)	0	0	•	0	0	•	0	•	0	•
Plylining - reinforced resin coated plywood floor	0	0	-	0	0	-	0	-	0	-
Plylining - resin coated plywood floor	0	0	-	0	0	-	0	-	0	-
Plylining - sides and resin coated plywood floor	0	0	-	0	0	-	0	-	0	-
Plylining - sides and reinforced resin coated plywood floor	0	0	-	0	0	-	0	-	0	-
Tyre pressure monitoring system	0	0	0	0	0	0	0	0	0	0
Wide view mirror	0	0	0	•	•	•	•	•	•	•
CONNECTIVITY										
12V power socket in load area	0	0	0	0	0	0	0	0	0	0
2x15W DAB radio with Bluetooth, AUX input and USB socket (7) (10)	0	0	0	0	0	0	-	-	-	-
MediaNav Evolution multimedia system: 7" touchscreen, Navteq navigation, DAB/FM/AM tuner, 2x20W speakers, Bluetooth® hands-free calls, USB and AUX sockets, compatible with Apple CarPlav™ and Android Auto™ (3)(10)(11)	0	0	0	0	0	0	•	•	•	•
NO MediaNav or Renault R-Link 7" touch screen satellite navigation	•	•	•	•	•	•	-	-	-	-
R-Link Evolution multimedia and satellite navigation system: 7" touchscreen, DAB/FM/AM tuner, 2x20W speakers, Bluetooth®	. 0	0	0	0	0	0	0	0	0	0
hands-free calls, USB and AUX sockets, (includes 12 months free TomTom® LIVE services) compatible with Android Auto™ (3)(10)(1 Smartphone cradle (24)	0	0	0	•	•			•	•	
Tablet cradle (12)(23)	0	0	0		0		<u> </u>	<del>.</del>	<del>-</del>	
TMC Traffic Information (13)	0	0			0		•	•	•	•
TomTom live services and R-Link connectivity: 36 month subscription (14)	0	0	0	0	0	0	0	0	0	0
Western Europe map upgrade for MediaNav (13)	0	0	0	0	0	0	0	0	0	0
Western Europe map upgrade for R-LINK (14)	0	0	0	0	0	0	0	0	0	0
COMFORT										
Climate control (2)(15)(25)	0	0	0	0	0	0	0	0	•	•
Cruise control with speed limiter	0	0	0	0	0	0	•	•	•	•
Engine speed limiter (56mph/90kmh or 62mph/100kmh or 68mph/110kmh)	0	0	0	0	0	0	0	0	0	0
Heated driver's and heated passenger seat (16)(17)	0	0	0	0	0	0	0	0	0	0
Heated driver's seat with non heated passenger 2 seat bench (17)	0	0	0	0	0	0	0	0	0	0
Manual air conditioning with pollen filter (25)	0	0	0	•	•	•	•	•	•	•
Rear parking sensors	0	0	0	•	•	•	•	•	•	•
Front & Rear parking sensors	0	0	0	0	0	0	0	0	0	0
Rear parking camera (4)(15)	0	-	0	0	-	0	0	0	•	•
Front & Rear parking sensors with rear parking camera (4)(15)	0	<del>-</del>	0	0	-	0	0	0	0	0
Single passenger's seat - height and lumbar adjustment with armrest (1)(18)	0	0		<u> </u>	0	0	0	0	-	0
Leather seats with airbag - front lateral, curtain (5)(27)  Steering wheel - leather (11)	-	-								
Comfort Pack (19) 2nd row of passenger seat with two dividing armrests, individual seats with ISOFIX (left and right seats)	0	0	0	0	0	0	•	•	•	•
and underseat storage, left and right side loading doors - glazed with opening windows	-	-	0	-	-	0	-	•	-	•
Luxe Pack (19/128) 3 individual interior roof mounted spotlights for the 2nd row, 2x15w roof mounted speakers for the 2nd row, the reclining ability of the 2nd row of seats, 2 x sunblinds	-	-	-	-	-	-	-	0	-	0
STYLE										
16" 'Delos' wheel Trims	•	•	•	•	•	•	0	0	0	0
17" 'Cyclade' alloy wheels (4) (20)	0	-	0	0	-	0	•	•	•	•
All-weather tyres (21)	0	0	0	0	0	0	0	0	0	0
Body coloured side mouldings	-	-	-	-	-	-	0	0	•	•
	~	_	-		_	-		-	-	_
Extra tinted windows (4) (22) (26) Metallic paint	0	0	0	0	0	0	•	0	•	•

<sup>● =</sup> Standard (therefore no cost) ○ = Optional - = Not available

(1) Renault highly recommends to take a front passenger airbag with a single passenger seat (2) Not available with Hands-free keycard when ordered on dCi 120 variants (3) For list of compatible Bluetooth devices visit https://www.cdn.renault.com/content/dam/Renault/master/Services/multimedia/compatibilite-bluetooth-rlink.pdf (4) Not available with passenger seat (2) Not available with passenger seat (5) Lateral airbags not available with passenger bench seat - curtain airbag only (6) Must be taken with Front fog lights (7) Not available with than Wariabla vor Renault MediaNav OR Renault MediaNav OR Renault MediaNav OR Renault MediaNav or Not available with passenger seat (12) Not available with passenger seat (12) Not available with passenger seat (12) Not available with passenger seat (13) Must be taken with rouse control (12) Not available with for lateral 5 curtain airbag and front passenger airbag (18) Not available with load-through bulkhead or mobile office and must be taken with automatic headlights and wipers and with for lateral 5 curtain airbag and front passenger airbag (18) Not available with load-through bulkhead or mobile office (19) Only available on Crew Van versions (20) Not compatible with All-weather tyres (21) Not available with load-through bulkhead or mobile office (19) Only available on Crew Van versions (20) Not compatible with 17" Alloy wheels (22) Must be taken with either glazed tailgate or glazed rear doors (23) Supports tablets 125mm to 265mm in width (24) Supports phones up to 115mm in height and up to 59mm in width (25) Manual Air conditioning and Climate control cannot be ordered together (26) Not compatible with non-heated rear screen (27) Bovine-sourced full leather seat with synthetic leather headrest and armrest (28) The Luxury Pack removes the under seat storage for the second row of seats

# Doors, windows and bulkheads

#### **BUSINESS / BUSINESS+ / SPORT / BLACK EDITION**

KEYS	
Key - hands-free key card (1)	0
Key - 3 button with selective opening	•
Key - 3 button with selective opening and single door opening	0
Key - additional (third)	0

	PANEL	CREW
DOORS AND WINDOWS		
Left side loading door - unglazed	•	-
Right side loading door - unglazed	0	-
Glazing for left & right side loading doors with non opening windows	0	•
Opening windows for left & right glazed side loading doors (both) [2]	0	0
Rear quarter panels - glazed	0	0
Rear doors - 180° unglazed	•	•
Rear doors - 180° glazed	0	0
Rear doors - 180° glazed, heated with rear wipers	0	0
Rear doors - 270° unglazed - LWB only	0	0
Rear doors - 270° glazed - LWB only <sup>(3)</sup>	0	0
Rear tailgate - glazed, heated with rear wipers	0	0
Glazing Pack 1: Heated rear window, Rear wipers, Glazed 180° opening rear doors, Glazed right-side loading doors with an opening window, Glazed rear quarter panels & Glazed left side loading door with an opening window	0	0
Glazing Pack 2: Heated rear window, Rear wipers, Glazed tailgate, Glazed right-side loading door with an opening window, Glazed rear quarter panels, Glazed left side loading door with an opening window (5)	0	0

Glazed rear doors/glazed tailgate must be taken with a glazed bulkhead (bulkhead can be up/down graded please see the bulkhead section) Crew Vans have a glazed bulkhead as standard. You are unable to glaze only one side loading door

BULKHEADS	BUSINESS	BUSINESS+ / SPORT / BLACK EDITION
Full-steel bulkhead	•	0
Full-steel bulkhead with load through & mobile office	0	•
Delete bulkhead (4)	0	0

Crew Vans have a glazed bulkhead as standard & are not compatible with the load through, mobile office or delete bulkhead options

	PANEL	CREW
GLAZING		
Glazing for current bulkhead	0	•

<sup>● =</sup> Standard (therefore no cost) ○ = Optional - = Not available

(1) Incompatible with Climate control when ordered on dCi 120 variants OR high roof variants (2) Must be taken with glazed side loading doors (3) Not compatible with rear heated windows or wipers (4) Must be ordered with Single passenger's seat - height and lumbar adjustment with armrest (5) Can not be ordered with high roof versions







# It's time for a new level of comfort

New TRAFIC is like a reliable, everyday companion; it'll take you to another dimension of comfort, where every detail contributes to your driving enjoyment. Secure in an optimised seat, all the controls are at your fingertips. The passenger compartment is bright, no detail has been overlooked and practicality is to the fore: there are several storage spaces in the front section of the vehicle so you can enjoy a tidy passenger compartment and focus on driving, helped by a flexible and efficient navigation system (standard on Sport and SpaceClass).











# The senses have never had so much room to express themselves

Designed to accommodate up to eight people in the most comfortable conditions, New Renault SpaceClass knows how to spoil its passengers. Its modular design and ample space make it popular with everyone. The individual LED reading lamps transform the passenger compartment into a private suite where you can relax or work in total peace thanks to the dark tinted windows. 220 V, 12 V, and USB sockets let you charge your smartphone, tablet, or laptop. With the Prestige option, Renault SpaceClass transforms into a "mobile lounge\*" with individual rotating seats on runners and exclusive leather upholstery\*\*.

<sup>\*</sup>Retractable sliding table must be ordered as an additional accessory

<sup>\*\*</sup>Bovine-sourced full leather seat with synthetic leather headrest and armrest

# Standard features





# **BUSINESS**

# Technology

- Trip computer
- DAB radio with Bluetooth, USB socket and AUX input and 2x15W speakers
- 12v power socket (front and 2nd row)
- 6 speed gearbox with gear shift indicator
- Key 3 button with selective opening
- ECO mode button

### Interior

- 2nd row of 3 passenger seats, removeable, outer seats with ISOFIX points
- 3rd row of 3 passenger seats, removeable
- Closed glove box
- Driver's seat with armrest
   height adjustable, lumbar adjustment
- Steering wheel reach and rake adjustment

- Electric front windows driver's side 'one touch' descending
- · Parcel shelf
- Front passenger bench seat
- 'Kompo' upholstery

# Exterior

- Left and right side loading doors - glazed & glazed rear quarter panels
- · 80-litre fuel tank
- · 20-litre AdBlue tank
- Door mirrors heated with electric adjustment and external temperature sensor
- 16" 'Delos' wheels trims
- Rear tailgate glazed, heated with rear wipers
- Spare wheel with anti-theft spare wheel holder (SWB Only)

# Safety and security

- Airbag driver and front passenger
- ESC (Electronic Stability Control) with Hill Start Assist and Grip Xtend
- ABS with EBD (Electronic Brake force Distribution)
- Tyre pressure monitoring system
- Electronic immobiliser
- Remote central locking (2 button key)
- Deadlocking
- · Alarm pre-wiring
- 2 ISOFIX points for 2nd row, outer seats
- Seatbelts 3 point heightadjustable seatbelts with pretensioners and load limiters
- 4 disc brakes

# **SPORT** (in addition to BUSINESS)

## Technology

- Automatic headlights and wipers
- Renault MediaNav Evolution 7" touch screen multimedia, navigation system and 2X20W speakers

### Interior

- Manual air conditioning and pollen filter
- Smartphone cradle
- Leather steering wheel
- 'Java' upholstery
- Premium dashboard with closeable upper dashboard storage
- 2 spot reading lights (driver/ passenger)

### Exterior

- Metallic paint
- 17" 'Cyclade' alloy wheels
- Body coloured front bumper, door rail, rear tail light column and door mirrors, brilliant black, high gloss logo surround and premium, chrome grille
- Left and right side loading doors - glazed with opening windows

# Safety and security

- Front fog lights
- Rear parking sensors
- Cruise control and speed limiter

# Standard features



# **SPACECLASS** (in addition to SPORT)

### Technology

- · 220 V / 300 W socket and 12 V socket in row 3
- 2 USB ports on each side

# Interior


- Full leather steering wheel with satin chrome painted insert
- · 2 benches on rails (with easy-entry system)
- 2 Isofix on each row
- Storage space
- 6 individual LED reading lightsFront and rear floor mats with aluminium rails
- Bottle holders in row 3
- · Automatic climate control manual heating and air conditioning in rear passenger area
- Single passenger seat

### Exterior

- Glossy Black style for distinctive design
- · Dark tinted glass (90% opaque)
- •17" alloy wheels
- Angled front fog lights

# Upholstery and wheel trims



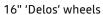


Kompo

Java

# **Hubcaps and wheel rims**





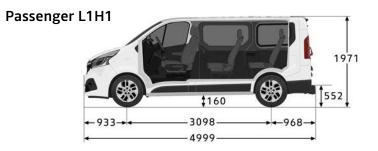


17" 'Cyclade' alloy wheels

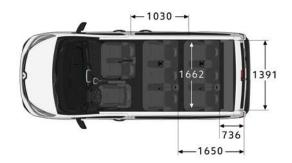
# Wheels and tyres

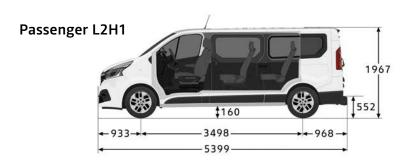
TYPE OF TYRES	Summe	All-weather tyres		
Tyre/wheel size	215/65 R16	215/60 R17	215/65 R16	
Make	Goodyear EfficientGrip Cargo	Goodyear EfficientGrip Cargo	Continental Vanco Four Seasons	
Fuel efficiency class	В	В	С	
Wet grip class	А	A	А	
Exterior noise (dB)	70	69	73	

# Dimensions

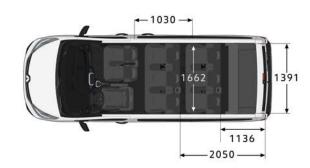












### WEIGHTS AND LOADS (KG)

WEIGHTS AND LOADS (NO)		
Passenger Business and Sport	L1H1	L2H1
Version	SL28	LL30
Gross vehicle weight*	3,000 - 3,030	3,070
Kerb weight*	1,992 - 2,049	2,037 - 2,094
Max. payload*	976 - 1,008	976 - 1,033
Max. trailer weight (braked/unbraked)	1,670 - 2,000/750	1,630 - 2,000/750

<sup>\*</sup>According to engine and trim level

## **WEIGHTS AND LOADS (KG)**

Passenger SpaceClass	L1H1	L2H1
Version	SL28	LL28
Gross vehicle weight*	3,020 - 3,050	3,070
Kerb weight*	2,218 - 2,243	2,271 - 2,296
Max. payload*	802 - 807	774 - 799
Max. trailer weight (braked/unbraked)	1,650 - 2,000/750	1,630 - 2,000/750
*According to engine and trim level		

# **EFFECTIVE VOLUME\* (M3)**

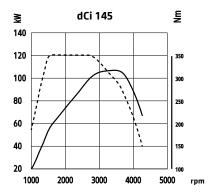
	L1H1	L2H1
7-9 seat version	1	1.8
7-9 seat version/row 3 folded	2.5	3.4

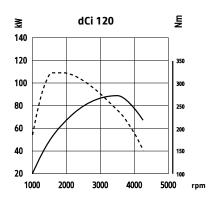
<sup>\*</sup>VDA method: space is measured using 1 litre blocks sized 200 x 100 x 50 mm. Boot volume with luggage restraining net (optional).

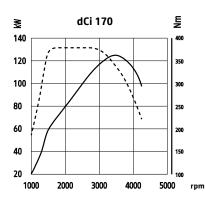
	L1H1	L2H1
Outside dimensions		
Overall length	4,999	5,399
Overall width without/with door mirrors	1,956/2,283	1,956/2,283
Unladen height	1,971	1,971
Wheelbase	3,098	3,498
Front overhang	933	933
Rear overhang	968	968
Inner dimensions		
Loading length* on the 7/9-seat version	736	1,136
on 7-9 seat version/row 3 folded	1,152	1,552
Maximum interior width	1,662	1,662
Width between wheel arches	1,268	1,268
Effective height	1,369	1,369
Sliding side door(s)		
Sliding side door entry width 600 mm from floor	907	907
Sliding side door entry width 100 mm from floor	1,030	1,030
Sliding side door entry height	1,284	1,284
Rear door	,	
Entry width 70 mm from floor	1,391	1,391
Door entry height 180°/tailgate	1,320/1,295	1,320/1,295
Loading sill	552	552
Ground clearance	160	160
*I nading length on floor with tailgate		

<sup>\*</sup>Loading length on floor with tailgate.

# Technical specification







- - Torque

# More efficient driving

New TRAFIC introduces a new 2.0l dCi diesel engine with variable geometry turbo compliant with Euro 6d-temp standards. Available from 120 to 170hp, the 5<sup>th</sup> generation engine gives you more power (+ 25hp) and more torque (+ 40Nm), while being more environmentally friendly. You will enjoy a significantly improved driving experience and lower fuel consumption.

The new 6-speed dual-clutch automatic gearbox combines the comfort of an automatic gearbox with the responsiveness and fuel efficiency of a manual gearbox. Available in two larger engine sizes (145 hp and 170 hp), it offers flexibility, responsiveness and efficient fuel consumption.



# Technical specification

	dCi 120 Stop & Start	ENERGY dCi 145	ENERGY dCi 145 EDC6	ENERGY dCi 170 EDC6				
Product	TRAFIC Passenger	TRAFIC Passenger & SpaceClass	TRAFIC Passenger	TRAFIC Passenger & SpaceClass				
Type approval		M1						
ENGINES								
Fuel		Diese	el					
Fiscal rating (CV)		Diesel						
Max. power kW EEC (hp) at revs of (rpm)	88 (120) at 3,705	107 (145) at 3,500	107 (145) at 3,500	125 (170) at 3,500				
Max. torque Nm EEC (m.kg) at engine speed of (rpm)	320 at 1,500	350 at 1,500	350 at 1,500	380 at 1,500				
Type of injection		Common rail + variable	nozzle turbocharger					
Capacity (cm <sup>3</sup> )		1,99	7					
No. of cylinders/valves		4 in line	·/16					
Emission control standard		EURO	6					
Stop & Start		Yes						
Maintenance interval		Up to 25,000 mi	les/2 years <sup>(1)</sup>					
PERFORMANCE								
Top speed (mph)	103	109	109	111				
0-62 mph (s)	15.5	13.2	12.2	11.0				
Gearbox type	Manual gearbox	Manual gearbox	Automatic gearbox Dual- clutch	Automatic gearbox Dual- clutch				
Number of gears		6						
DEPARTMENT								
Kerb-to-kerb/wall-to-wall turning circle (m)	Short wheelbase: 11.84/12.40 - Long Wheelbase: 13.17/13.73							
BRAKING								
ABS with EBA and EBV/adaptive ESP with ASR		Standa	ard					
Front: ventilated disc Ø (mm) x Thickness (mm)		296x2	28					
Rear: solid disc Ø (mm) x Thickness (mm)	280x12							
FUEL CONSUMPTION AND EMISSIONS (2)								
Certification protocol	WLTP							
Eco mode	Yes							
Fuel tank capacity (I)	80							
AdBlue® fuel tank capacity (3) (l)	20							
CO <sub>2</sub> emissions (g/km) (combined) <sup>(4)</sup>	149	149 - 157	158 - 161	158 - 166				
Consumption over a combined cycle (mpg) (4)	50.4 - 49.6	49.6 - 47.1	47.1 - 46.3	47.1 - 44.8				

<sup>(1)</sup> An engine consumes oil for lubrication and to cool its moving parts. It is normal to top the oil up once or several times between two changes. (2) Fuel consumption and CO<sub>2</sub> emissions are certified using a standard, regulated method. It is identical for all manufacturers and allows vehicles to be compared. (3) Actual fuel and AdBlue® consumption depends on vehicle use, equipment, the user's driving style and loading. (4) depending on engine and trim level

# New TRAFIC Passenger

## TRAFIC PASSENGER VAN

VERSIONS	CO <sub>2</sub> (g/km) <sup>†</sup>	Combined fuel consumption - (mpg) <sup>†</sup>
BUSINESS		
L1H1		
SL28 ENERGY dCi 120 Business MY19	149	39.2
SL28 ENERGY dCi 145 Business MY19	149	39.2
SL28 ENERGY dCi 145 Auto EDC Business MY19	158	38.7
L2H1		
LL30 ENERGY dCi 120 Business MY19	149	39.2
LL30 ENERGY dCi 145 Business MY19	150	39.2
LL30 ENERGY dCi 145 Auto EDC Business MY19	161	38.7
SPORT		
L1H1		
SL28 ENERGY dCi 120 Sport MY19	149	39.2
SL28 ENERGY dCi 145 Sport MY19	149	39.2
SL28 ENERGY dCi 170 Auto EDC Sport MY19	158	38.7
L2H1		
LL30 ENERGY dCi 120 Sport MY19	149	38.7
LL30 ENERGY dCi 145 Sport MY19	150	38.7
LL30 ENERGY dCi 170 Auto EDC Sport MY19	161	38.2
SPACECLASS		
L1H1		
SL28 ENERGY dCi 145 SpaceClass MY19	157	37.7
SL28 ENERGY dCi 170 Auto EDC SpaceClass MY19	165	37.7
L2H1		
LL28 ENERGY dCi 145 SpaceClass MY19	157	37.7
LL28 ENERGY dCi 170 Auto EDC SpaceClass MY19	166	37.2

†WLTP figures shown are for comparability purposes; only compare figures with vehicles tested to the same technical procedures. Actual real world driving results may vary depending on factors such as weather conditions, driving styles, vehicle load or any accessories fitted after registration. WLTP is a new test used for fuel consumption and CO<sub>2</sub> figures however until April 2020 the CO<sub>2</sub> figures are based on the outgoing (NEDC) test cycle which will be used to calculate vehicle tax on first registration.



# New TRAFIC Passenger options

	BUSINESS		SPORT		SPACECLASS	
	SWB	LWB	SWB	LWB	SWB	LWB
AACIEC .						
BASICS						
Airbag - front lateral, curtain <sup>(3)</sup>	0	0	0	0	0	0
Battery Interface	0	0	0	0	0	0
Conversion interface box	0	0	0	0	0	0
Delete third row of passenger seats (turns the vehicle into a 6 seater)	0	0	0	0	0	0
Hands free key card and engine Start button	0	0	0	0	0	0
Key - additional (third)	0	0	0	0	0	0
Key - 3 button with selective opening and single door opening	0	0	0	0	0	0
Passenger seat - height and lumbar adjustment with armrest (turns the vehicle into an 8 seater)	0	0	0	0	•	•
Smoker pack	0	0	0	0	0	0
CONNECTIVITY						
Connectivity + TomTom® LIVE 3 year subscription (4)	0	0	0	0	0	0
Live Traffic Information (5)	0	0	0	0	0	0
MediaNav Evolution multimedia system: 7" touchscreen, Navteq navigation, DAB/FM/AM tuner, 2x20W speakers, Bluetooth® hands-free calls, USB and AUX sockets, compatible with Apple CarPlay™ and Android Auto™ (1)(6)(7)	0	0	•	•	•	•
R-Link Evolution multimedia and satellite navigation system: 7" touchscreen, DAB/FM/AM tuner, 2x20W speakers, Bluetooth® nands-free calls, USB and AUX sockets, (includes 12 months free TomTom® LIVE services) compatible with Android Auto™ (1)(6)(7)	0	0	0	0	0	0
Gmartphone cradle	0	0	•	•	•	•
Tablet cradle <sup>(2)</sup>	0	0	-	-	-	-
TomTom® LIVE 3 years subscription (4)	0	0	0	0	0	0
Western Europe map upgrade (7) (8)	0	0	0	0	0	0
Without MediaNav	•	•	-	-	-	-
COMFORT						
Cruise control with speed limiter	0	0	•	•	•	•
Engine speed limiter (56mph/90kmh OR 62mph/100kmh OR 68mph/110kmh)	0	0	0	0	0	0
Heated driver's seat with non heated passenger 2 seat bench (13)	0	0	0	0	0	0
Heated driver's and heated passenger seat (9)(13)	0	0	0	0	0	0
Manual air conditoning with pollen filter	0	0	•	•	•	•
Manual air conditoning with pollen filter (front & rear)	0	0	0	0	•	•
Manual air conditoning with pollen filter (front & rear) with additional rear heater	0	0	0	0	•	•
Steering wheel - leather with cruise control	0	0	•	•	•	•
PROTECT						
Automatic headlights and wipers (10)	0	0	•	•	•	
Front fog lights	0	0	•	•	•	
Rear parking sensors	0	0	•	•	•	•
Front & rear parking sensors	0	0	0	0	0	0
Rear parking camera (10)(11)	0	0	0	0	0	0
Front & rear parking sensors with rear parking camera (10)(11)	0	0	0	0	0	0
Wheelchair accessible conversion	0	0	0	0		
Wheelchair accessible conversion including a single side folding seat left hand side 3rd row without 3rd row of seats	0		0	0	-	_
Wheelchair accessible conversion without 3rd row of seats	0	0	0	0	-	_
STYLE						
xtra tinted windows (12)	0	0	0	0	•	
Front bumper, rear tail light column, door rail, door mirror and side moulding - body coloured (10)	0	0	0	0	0	
Left and right side loading doors - glazed with opening windows	0	0	•	•	•	•
Metallic paint	0	0	•	•	•	
recante paint. Rear doors - glazed, 180°, with rear wipers and rear heated window	0	0	•	•		
Leather seats with airbag - front lateral, curtain (3)(14)	-			<u> </u>	0	-
Adventurer Pack: 2 independently swivelling captains chairs replace second row seats, bench seat replacing third row seats that can fold						
flat, reading light	-	-		-	0	0
Prestige Pack: 2 independently swivelling captains chairs, bench seat replacing third row seats, reading light, leather throughout	-	-	-	-	0	0

<sup>●=</sup> Standard (therefore no cost) ○= Optional -= Not available

<sup>(1)</sup> For list of compatible Bluetooth devices visit https://www.cdn.renault.com/content/dam/Renault/master/Services/multimedia/compatibilite-bluetooth/liste-compatibilite-bluetooth-r-link.pdf (2) Not available with 2x15W DAB radio with AUX input, Bluetooth and USB socket OR Renault MediaNav OR Renault R-Link (3) Lateral airbags not compatible with passenger bench seat - curtain airbag only (4) Must be taken with Renault Relaink (5) Must be taken with Renault MediaNav or Renault R-Link (9) Must be taken with a single passenger seat (10) Must be taken with front fog lights (11) Must be taken with either Glazed tailgate or Glazed rear doors (13) Must be taken with Front lateral airbag (14) Bovine-sourced full leather seat with synthetic leather headrest and armrest



# Renault PRO+, the specialist brand



You're the expert in your field and at Renault PRO+ we're here to guide you through ours. We're passionate about delivering products and services to move your business forward. So when you choose to partner with Renault PRO+ you can expect:

# Specialist network

Renault PRO+ Centres have a dedicated commercial vehicle specialist. So whatever you're seeking advice on, there's always someone to help.

# **Business Commitment**

Come rain or shine, we have a set of commitments in place to help maximise uptime and minimise downtime.

# The future today - 100% electric

Renault PRO+ has been building, selling and maintaining electric vans since 2011. So when you're looking to make the switch, you know who to speak to.

# A tailored approach

Your vehicles are as unique as your business. That's why we have a programme of conversions to deliver exactly the product you want. From 'off the shelf' conversions to a more bespoke approach. We'll guide you through.

# Renault services

# 3 Years Warranty

Your vehicle is covered by a warranty package for up to 3 years from date of first registration (unlimited mileage during the first 24 months, followed by a further 1 year limited to a total mileage of 100,000). Your Renault Dealer is able to repair or replace without charge, parts that are found to have a material or assembly defect that is recognised by Renault. The paintwork warranty runs for 3 years and the anti-corrosion warranty for 12 years.

For Warranty Terms and Conditions please visit www.renault.co.uk/warranty

# **3 Years Renault Assistance**

Should you need it, we'll provide emergency roadside repairs or tow you to the nearest Renault Dealer. This service is available 24 hours a day and is provided for 36 months from the date of first registration (unlimited mileage for first 24 months, then limited to a total of 100,000 miles or 3 years, whichever comes first). Assistance is provided within the UK & Northern Ireland only at roadside, home and includes national recovery and onward travel. Assistance applies to mechanical or electrical defects which are covered by warranty.

For Renault Assistance and Terms and Conditions please visit www.renault.co.uk/assistance

# **Service Intervals**

24,000 miles / 2 years

# **Renault Network Services**

No-one is better placed than Renault to maintain, fit and repair your Renault, fast. The Renault Minute (maintenance and repair with no appointment necessary) and Renault Rapide Bodycare (bumper scuffs, dings and dents, windscreen, stone chips and interior repairs...) services deliver the highest level of repair and maintenance and offer a full year's guarantee on Original Renault Parts. And don't forget to have a look at our wide range of additional equipment and accessories!

### Renault iCare

Renault iCare is an innovative Service, Maintenance & Repair product that supplies Business customers with a fully supported, managed hassle free service and maintenance package.

Renault iCare is a "Pay-As-You-Go" product that insures your vehicle is maintained by Renault technical experts when work is required.

iCare provides the following benefits:

- Full Service, Maintenance & Repair cover in the Renault Dealer Network
- Tyres can be included within the contract at an additional fixed cost
- Ancillary equipment can also be included (at an additional fixed monthly cost)
- Excludes: Damage/Neglect/Abuse/Glass & Bulbs
- · A fixed, pre agreed pence per mile rate
- No excess mileage charges at the end of the contract
- No pooled mileage administration
- Minimalise downtime

For more information and to obtain a quote based on your requirements, please speak to your local Renault Business dealer or visit www.renault.co.uk/icare

### **Customer Relations**

Renault knows the value of communicating with its customers and we have established effective ways to keep in touch with you. If, after speaking to your local Renault dealership, you are not completely satisfied, please contact the Renault UK Customer Relations Department on 0344 3350000† (Mon-Fri 9.00am to 5.30pm, except Weds 10.00am to 5.30pm. Closed on Bank Holidays). You can also visit our website www.renault.co.uk or write to us at: Renault UK Ltd, The Rivers Office Park, Denham Way, Maple Cross, Rickmansworth, Hertfordshire, WD3 9YS.

# Finance options\*

There are a wide variety of ways in which the purchase of a new vehicle can be financed. Renault Finance offers all of them, so whether you're a fleet buyer or private buyer, Renault Finance is ideally placed to tell you which plan or combination of plans best suits your needs and circumstances.







# Continue the Renault TRAFIC experience at www.renault.co.uk Although every effort has been made to ensure that the information contained within this brochure is as accurate and up to date as possible, Renault U.K. reserves the right to modify its models without notice, including their characteristics, specifications equipment and accessories. Brochures inevitably become out of date or inaccurate in some respects, in that such characteristics, specifications equipment, or accessories may be changed after the publication date given below and can differ from the descriptions given or the photos displayed. It is therefore necessary to check with your Renault Dealer before purchasing any product that the characteristics, specifications, equipment or accessories of the vehicle on order are as adv Renault recommends (= Castrol Prodigious Photo credits: Y. Brossard, T. Makolski - Mathematics Dept. - © Renault Marketing 3D-Commerce - Printed in EC - 7701 380 810 - January 2020.